

JOB DEMAND REPORT JULY 2022

HIGHLIGHTS					
J(OB POSTINGS BY	THE NUMBE		⊢ # OF DAYS	POSTED ¬
POSTING COUNT	NEW THIS MONTH	companies 581	JOB BOARDS	average 19.5	median 16

REPORT BUILDER

The default filter selection below will show all job demand data for the month. You can use the filters to create a customized report for the purpose of understanding a subset of the data.

OCCUPATION FILTERS

SKILL TYPE NAME / 1-DIGIT NOC	•	
MAJOR GROUP / 2-DIGIT NOC	•	
MINOR GROUP / 3-DIGIT NOC	•	
UNIT GROUP / 4-DIGIT NOC	•	
SKILL LEVEL	•	
JOB TYPE	•	OTHER FILTERS
JOB DURATION	•	JOB BOARD -
ADDITIONAL LANGUAGE	•	
SPECIFIC JOB TAGS	•	

NOC = National Occupation Classification | NAICS = North American Industry Classification System

Page 1 of 13

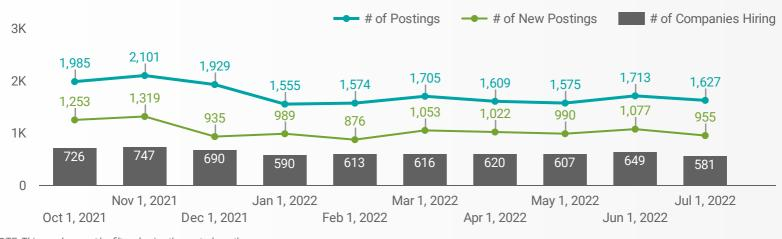
Source:

Job posting data collected by the chathamkentjobs.com from job boards and employer websites who recruit candidates in the Municipality of Chatham-Kent.



JOB POSTINGS BY MONTH FOR CHATHAM-KENT

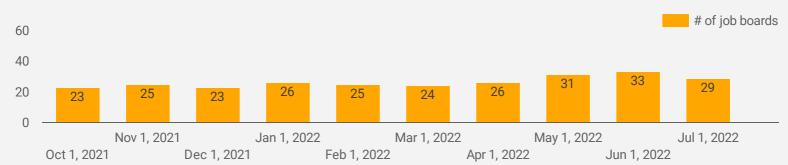
How many job postings were active for at least 1 day this month?



NOTE: This graph cannot be filtered using the controls on the cover page

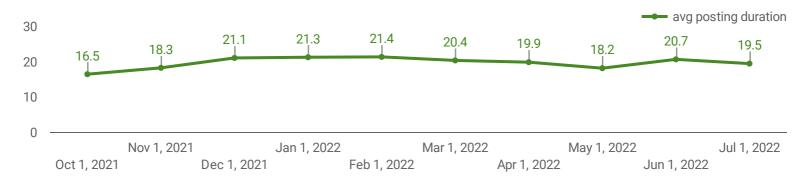
NUMBER OF ACTIVE JOB BOARDS

How many job postings were active for at least 1 day this month on these job boards?



AVG & MEDIAN POSTING LENGTH BY DAYS

How long are employers having to recruit for to find candidates to fill their job vacancies?



POST DATE TIMELINE FOR THIS MONTH'S ACTIVE JOB POSTINGS

How many job postings were active for at least 1 day this month?

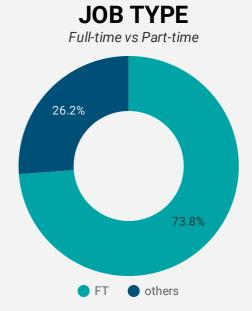




JOB POSTINGS BY COMMUNITY

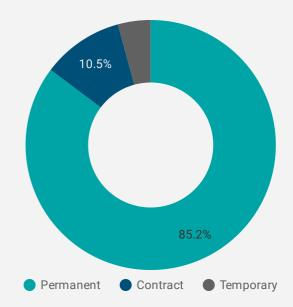
How many job postings were active for at least 1 day this month?

	COMMUNITY	POSTING COUNT -	AVG POSTING LENGTH IN DAYS	MEDIAN POSTING LENGTH IN DAYS
1.	Chatham-Kent	799	19.7	19
2.	Chatham	362	18.6	15
3.	Wallaceburg	124	23.1	16
4.	Blenheim	108	26.7	15
5.	Tilbury	91	16.3	14
6.	Dresden	44	16.4	15
7.	Ridgetown	38	15.7	14
8.	Wheatley	14	10.3	12
9.	Pain Court	8	26.0	21
10.	Thamesville	7	9.1	11
11.	Bothwell	7	21.0	21
12.	Kent Bridge	7	14.2	18
13.	Tupperville	4	40.0	40
14.	Merlin	4	11.7	14
15.	Charing Cross	2	15.5	16
16.	Muirkirk	2	15.0	15
17.	Grande Pointe	2	14.0	14
18.	Dover Centre	2	14.5	15
19.	Highgate	1		
			1 -	20/20 < >



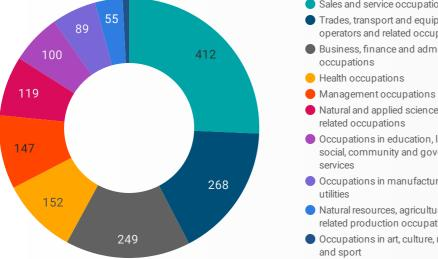
JOB DURATION

Permanency of jobs posted



JOB POSTINGS BY JOB CATEGORY

What broad occupational category is being recruited?



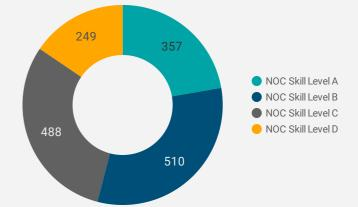
Sales and service occupations Trades, transport and equipment

- operators and related occupations Business, finance and administration

- Natural and applied sciences and
- Occupations in education, law and social, community and government
- Occupations in manufacturing and
- Natural resources, agriculture and related production occupations
- Occupations in art, culture, recreation

JOB POSTINGS BY SKILL LEVEL

What education do occupations typically require?



Skill Level A = Usually University education | Skill Level B = Usually College education or Apprenticeship training | Skill Level C = Usually Secondary education or occupation-specific training | Skill Level D = Usually on-the-job training



TOP HIRING EMPLOYERS & AGENCIES

Who is hiring?

	COMPANY	COMMUNITY	POSTINGS COUNT -	AVG POSTING LENGTH IN DAYS	MEDIAN POSTING LENGTH IN DAYS
1.	Chatham Kent Health Alliance	Chatham-Kent	59	34.5	14
2.	The Municipality of Chatham-Kent	Chatham-Kent	40	52.2	21
3.	Canadian Executive Search Group Inc.	Chatham-Kent	37	14.2	14
4.	Chatham Kent Health Alliance	Chatham	37	21.4	21
5.	Enbridge Inc.	Chatham	28	15.5	15
6.	Canadian Executive Search Group Inc.	Chatham	21	6.3	5
7.	Pilot Company	Tilbury	17	8.9	9
8.	Enbridge Inc.	Chatham-Kent	15	13.8	14
9.	Cascades Casino	Chatham-Kent	15	12.4	11
10.	Conagra Brands, Inc.	Dresden	14	13.8	18
11.	Martinrea International Inc.	Chatham-Kent	13	22.2	21
12.	Victorian Order of Nurses / VON	Chatham	12	11.1	13
13.	Renaissance Personnel	Chatham	12	28.8	6
14.	The Andersons Inc	Blenheim	12	42.1	61
15.	Victorian Order of Nurses / VON	Chatham-Kent	11	14.8	11
16.	Whyte's Foods Inc	Wallaceburg	11	15.0	14
17.	Mercato Fresh	Chatham	11	23.0	23
18.	AarKel Tool and Die	Chatham-Kent	10	16.6	14
19.	St Angela's Meadow Retirement Home	Chatham-Kent	10	21.0	21
20.	Loblaw Companies Ltd.	Chatham	9	10.7	10
21.	KSR INTERNATIONAL	Ridgetown	8	11.7	6
22.	Linck	Chatham-Kent	8	21.0	21
23.	New Rubber Technologies	Tilbury	8	12.7	14
24.	MSSC Canada Inc.	Chatham-Kent	8	17.5	21
25.	Shoppers Drug Mart	Chatham	8	12.5	13
26.	Vitesco Technologies	Chatham	7	7.8	6
27.	Sobeys	Chatham-Kent	7	18.0	21
28.	Kijiji	Chatham	7	14.8	15
29.	Peeters Mushrooms Inc.	Chatham-Kent	7	17.5	18
30.	Peeters Mushrooms Inc.	Blenheim	7	30.0	38
31.	Compass Group	Chatham-Kent	7	24.5	21
				1 - 50	/710 < >



TOP HOURLY WAGES IN JOB POSTINGS

What are employers willing to pay to find the perfect candidate?

of Minimum Wage Jobs

	JOB TITLE	COMPANY	LOCATION	HOURLY WAGE 🔻
1.	Data Entry Position Work From Home - Part-Time Focus Group Participants	FocusGroupJobs	Chatham-Kent	250
2.	Financial Manager	PROSPECTS INTERNATIONAL CONSULTING	Wallaceburg	53
3.	Financial Manager	Canada Albion Co., Ltd.	Wallaceburg	53
4.	Registered Dental Hygienist	Wallaceburg Family Dental	Chatham-Kent	50
5.	Personnel Training And Development Manager	Canada Albion Co., Ltd.	Wallaceburg	48.5
б.	Personnel Training and Development Manager	PROSPECTS INTERNATIONAL CONSULTING	Wallaceburg	48.5
7.	Permanent Full-time Project Manager, Quality And Risk	Home and Community Care Support Services Erie St. Clair	Chatham-Kent	48.23
8.	Registered Nurse	The Municipality of Chatham- Kent	Chatham-Kent	47.58
9.	Plumber	Junctura Group Construction	Chatham-Kent	45
10.	Hvac (heating, Ventilation And Air Conditioning) Engineer	Gillanders Heating Ltd.	Chatham-Kent	43
11.	Marketing Manager	Canada Albion Co., Ltd.	Wallaceburg	42.5

TOP SALARIES IN JOB POSTINGS

What are employers willing to pay to find the perfect candidate?

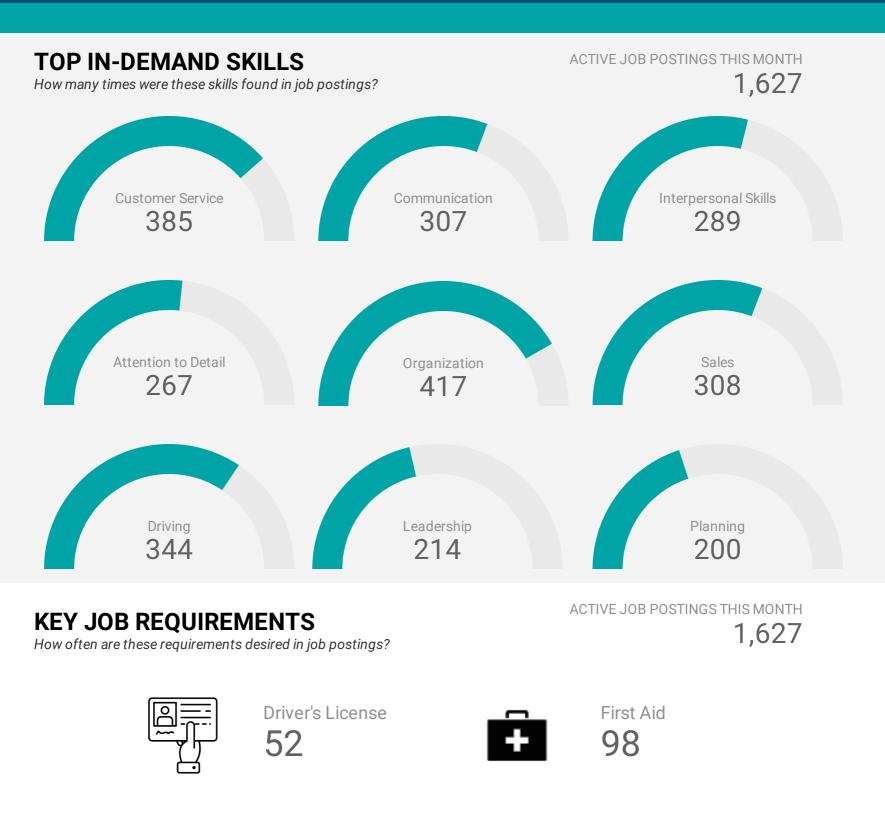
	JOB TITLE	COMPANY	LOCATION	ANNUAL SALARY -
1.	Od (doctor Of Optometry)	Kniaziew Optometry	Dresden	170,000
2.	Full Time Or Part Time Optometrist	Kniaziew Optometry	Dresden	170,000
3.	Senior Project Management Consultant	Ministry of Natural Resources and Forestry	Wheatley	110,338
4.	Process Solutions Business Development Manager	Electrical & Automation Industry Careers	Chatham-Kent	110,000
5.	Manager Die Cast Design	AarKel Tool and Die	Chatham-Kent	110,000
б.	Truck Driver	W. R. Perry Trucking Ltd.	Tupperville	100,799
7.	Project Management Consultant	Ministry of Northern Development, Mines, Natural Resources and Forestry	Wheatley	100,036
8.	Sales Consultant	Hardwood Giant	Chatham-Kent	100,000
9.	Structural Engineer	Junctura Group Construction	Chatham-Kent	100,000
10.	General Manager	Retro Fun House	Blenheim	100,000
				1 - 100 / 322 < 📏



JOB DEMAND REPORT - JULY 2022

Who is hiring and what occupations are being recruited?

Page 6 of 13





Regular Access to a Vehi 96



Criminal Record Check



Microsoft Office



Food Safety



Page 7 of 13

TOP OCCUPATIONS BY SKILL, FREQUENCY & DURATION

What jobs are in-demand and/or hard to fill?

	4 DIGIT NOC	4 DIGIT NOC NAME	SKILL LEVEL	POSTING COUNT ▼	AVG POSTING LENGTH IN DAYS	MEDIAN POSTING LENGTH IN DAYS
1.	6421	Retail salespersons	NOC Skill Level C	58	17.0	21
2.	6552	Other customer and information services representatives	NOC Skill Level C	49	16.1	16.5
3.	7452	Material handlers	NOC Skill Level C	47	18.7	14
4.	6711	Food counter attendants, kitchen helpers and related support occupations	NOC Skill Level D	41	18.6	16.5
5.	9619	Other labourers in processing, manufacturing and utilities	NOC Skill Level D	40	19.7	15
6.	4412	Home support workers, housekeepers and related occupations	NOC Skill Level C	37	19.8	21
7.	7511	Transport truck drivers	NOC Skill Level C	36	24.9	20
8.	3012	Registered nurses and registered psychiatric nurses	NOC Skill Level A	33	46.0	21
9.	3233	Licensed practical nurses	NOC Skill Level B	32	18.8	13
10.	1114	Other financial officers	NOC Skill Level A	30	13.8	14
11.	6322	Cooks	NOC Skill Level B	27	24.3	21
12.	8431	General farm workers	NOC Skill Level C	26	19.6	18
13.	1241	Administrative assistants	NOC Skill Level B	26	15.3	16.5
14.	0621	Retail and wholesale trade managers	NOC Skill Level A	24	17.8	15
15.	6622	Store shelf stockers, clerks and order fillers	NOC Skill Level D	24	13.8	14
16.	7611	Construction trades helpers and labourers	NOC Skill Level D	23	15.1	14
17.	6311	Food service supervisors	NOC Skill Level B	22	23.0	14
18.	1111	Financial auditors and accountants	NOC Skill Level A	21	19.0	14
19.	3413	Nurse aides, orderlies and patient service associates	NOC Skill Level C	20	28.5	21
20.	4212	Social and community service workers	NOC Skill Level B	19	22.7	16
21.	1431	Accounting and related clerks	NOC Skill Level C	19	19.1	21
22.	6541	Security guards and related security service occupations	NOC Skill Level C	18	17.2	21
23.	6611	Cashiers	NOC Skill Level D	18	14.8	14
24.	0714	Facility operation and maintenance managers	NOC Skill Level A	17	27.3	21
25.	7514	Delivery and courier service drivers	NOC Skill Level C	17	15.0	14
26.	6731	Light duty cleaners	NOC Skill Level D	17	15.3	21
27.	6623	Other sales related occupations	NOC Skill Level D	17	20.4	18.5
28.	6513	Food and beverage servers	NOC Skill Level C	16	17.7	21
29.	6733	Janitors, caretakers and building superintendents	NOC Skill Level D	15	13.6	14
30.	1221	Administrative officers	NOC Skill Level B	15	16.3 1 - 50 / 250	14 < >



JOB POSTINGS BY 3-DIGIT NATIONAL OCCUPATION CLASSIFICATION

What jobs are hard to fill and/or in-demand?

	3 DIGIT NOC	3 DIGIT NOC NAME	SKILL LEVEL	POSTING COUNT ▼	AVG POSTING LENGTH IN DAYS	MEDIAN POSTING LENGTH IN DAYS
1.	111	Auditors, accountants and investment professionals	NOC Skill Level A	60	15.6	14
2.	961	Labourers in processing, manufacturing and utilities	NOC Skill Level D	60	21.6	15
3.	751	Motor vehicle and transit drivers	NOC Skill Level C	58	20.6	14
4.	642	Retail salespersons	NOC Skill Level C	58	17.0	21
5.	655	Customer and information services representatives	NOC Skill Level C	53	15.8	14.5
б.	745	Longshore workers and material handlers	NOC Skill Level C	47	18.7	14
7.	662	Other sales support and related occupations	NOC Skill Level D	47	16.5	16
8.	671	Food counter attendants, kitchen helpers and related support occupations	NOC Skill Level D	41	18.6	16.5
9.	673	Cleaners	NOC Skill Level D	39	15.4	15
10.	124	Office administrative assistants - general, legal and medical	NOC Skill Level B	38	15.3	16
11.	323	Other technical occupations in health care	NOC Skill Level B	37	18.9	15.5
12.	441	Home care providers and educational support occupations	NOC Skill Level C	37	19.8	21
13.	843	Agriculture and horticulture workers	NOC Skill Level C	35	18.3	15
14.	632	Chefs and cooks	NOC Skill Level B	34	24.2	21
15.	421	Paraprofessional occupations in legal, social, community and education services	NOC Skill Level B	34	21.2	16
16.	301	Professional occupations in nursing	NOC Skill Level A	33	46.0	21
17.	122	Administrative and regulatory occupations	NOC Skill Level B	30	19.8	17
18.	143	Financial, insurance and related administrative support workers	NOC Skill Level C	29	18.4	19.5
19.	011	Senior managers - construction, transportation, production and utilities	NOC Skill Level A	28	27.3	14
20.	341	Assisting occupations in support of health services	NOC Skill Level C	25	25.6	21
21.	321	Medical technologists and technicians (except dental health)	NOC Skill Level B	25	17.0	15
22.	761	Trades helpers and labourers	NOC Skill Level D	25	17.2	14
23.	062	Retail and wholesale trade managers	NOC Skill Level A	24	17.8	15
24.	631	Service supervisors	NOC Skill Level B	23	22.2	14
25.	731	Machinery and transportation equipment mechanics (except motor vehicles)	NOC Skill Level B	23	22.9	14
26.	651	Occupations in food and beverage service	NOC Skill Level C	22	16.8	21
27.	152	Supply chain logistics, tracking and scheduling co-ordination occupations	NOC Skill Level C	22	24.7	21
28.	213	Civil, mechanical, electrical and chemical engineers	NOC Skill Level A	22	11.8	14
					1 - 50 / 109	< >



JOB POSTINGS BY 2-DIGIT NATIONAL OCCUPATION CLASSIFICATION

What jobs are hard to fill and/or in-demand?

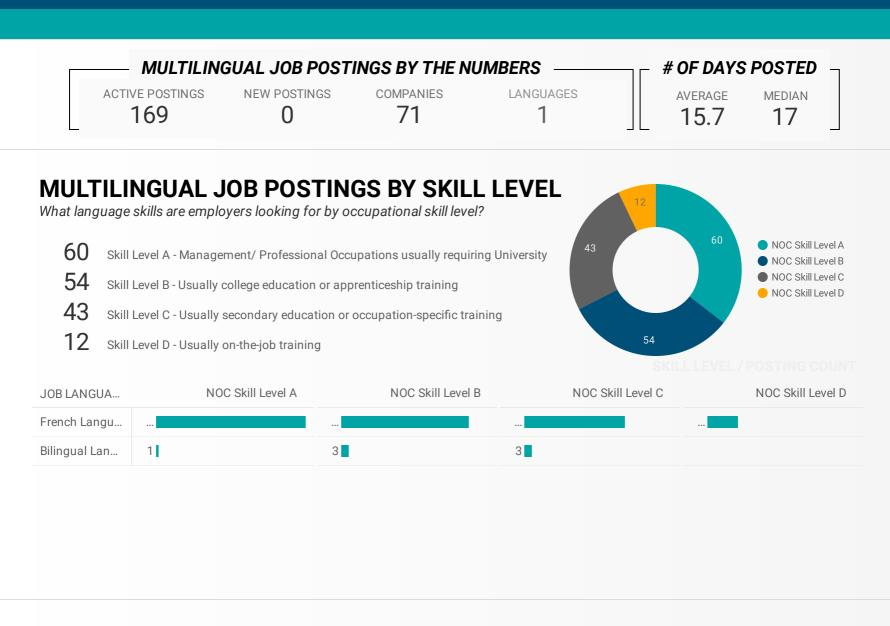
	2 DIGIT NOC	2 DIGIT NOC NAME	SKILL LEVEL	POSTING COUNT +	AVG POSTING LENGTH IN DAYS	MEDIAN POSTING LENGTH IN DAYS
1.	65	Service representatives and other customer and personal services occupations	NOC Skill Level C	103	15.7	15
2.	67	Service support and other service occupations, n.e.c.	NOC Skill Level D	84	17.2	16
3.	12	Administrative and financial supervisors and administrative occupations	NOC Skill Level B	83	16.6	16
4.	63	Service supervisors and specialized service occupations	NOC Skill Level B	72	21.5	20
5.	72	Industrial, electrical and construction trades	NOC Skill Level B	71	22.1	17
6.	75	Transport and heavy equipment operation and related maintenance occupations	NOC Skill Level C	70	19.5	14
7.	11	Professional occupations in business and finance	NOC Skill Level A	69	15.7	14
8.	22	Technical occupations related to natural and applied sciences	NOC Skill Level B	68	17.4	16
9.	66	Sales support occupations	NOC Skill Level D	65	16.0	14
10.	32	Technical occupations in health	NOC Skill Level B	65	18.3	16.5
11.	96	Labourers in processing, manufacturing and utilities	NOC Skill Level D	60	21.6	15
12.	64	Sales representatives and salespersons - wholesale and retail trade	NOC Skill Level C	58	17.0	21
13.	74	Other installers, repairers and servicers and material handlers	NOC Skill Level C	54	18.9	14
14.	14	Office support occupations	NOC Skill Level C	53	19.8	21
15.	21	Professional occupations in natural and applied sciences	NOC Skill Level A	51	13.3	14
16.	73	Maintenance and equipment operation trades	NOC Skill Level B	45	25.9	21
17.	01	Senior managers - construction, transportation, production and utilities	NOC Skill Level A	45	24.2	21
18.	06	Middle management occupations in retail and wholesale trade and customer services	NOC Skill Level A	43	16.4	15
19.	44	Care providers and educational, legal and public protection support occupations	NOC Skill Level C	38	19.7	21
20.	84	Workers in natural resources, agriculture and related production	NOC Skill Level C	35	18.3	15
21.	42	Paraprofessional occupations in legal, social, community and education services	NOC Skill Level B	34	21.2	16
22.	30	Professional occupations in nursing	NOC Skill Level A	33	46.0	21
23.	15	Distribution, tracking and scheduling co-ordination occupations	NOC Skill Level C	31	19.7	20
24.	62	Retail sales supervisors and specialized sales occupations	NOC Skill Level B	30	16.2	14.5
25.	31	Professional occupations in health (except nursing)	NOC Skill Level A	29	15.2	14.5
26.	76	Trades helpers, construction labourers and related occupations	NOC Skill Level D	28	16.6	14
27.	34	Assisting occupations in support of health services	NOC Skill Level C	25	25.6	21
					1 - 44 / 44	< >



JOB DEMAND REPORT - JULY 2022

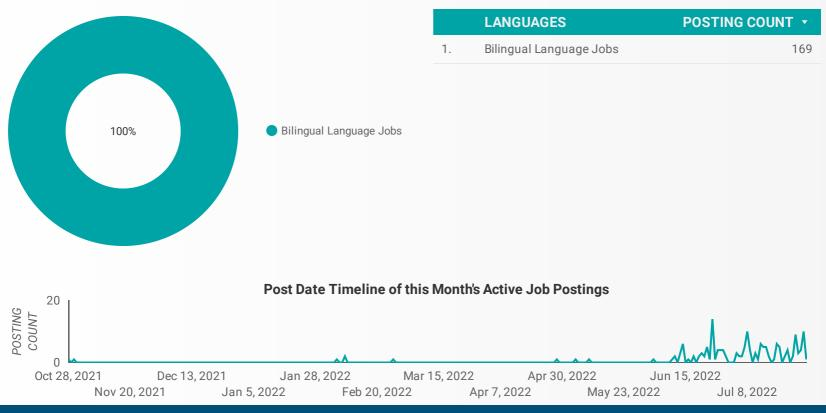
Who is hiring and what occupations are being recruited?

Page 10 of 13



LANGUAGE SKILLS BREAKDOWN

Which kinds of language skills do employers seek?





Page 11 of 13

LANGUAGE SKILLS BEING RECRUITED BY JOB CATEGORY

What language skills are sought by 1-Digit NOC?

BROAD OCCUPATIONAL CATEGORY	Bilingual Language Jobs	Grand total
Trades, transport and equipment operator	15	15
Sales and service occupations	27	27
Occupations in manufacturing and utilities	1	1
Occupations in education, law and social,	15	15
Natural resources, agriculture and related	1	1
Natural and applied sciences and related o	3	3
Management occupations	20	20
Health occupations	57	57
Business, finance and administration occu	30	30
Grand total	169	169

MULTILINGUAL JOB POSTINGS BY COMMUNITY

What language skills are sought by 4-Digit NOC?

	MUNICIPALITY	JOB LANGUAGES 🝷	AVG POSTING LENGTH IN DAYS	MEDIAN POSTING LENGTH IN DAYS
1.	Chatham-Kent	115	19.0	21
2.	Chatham	37	18.6	13.5
3.	Blenheim	8	14.7	14
4.	Tilbury	3	19.7	21
5.	Pain Court	2	15.5	15.5
б.	Wallaceburg	2	15.5	15.5
7.	Dresden	1	21.0	21
8.	Tupperville	1	14.0	14



Page 12 of 13

LANGUAGE DEMAND BY JOB

What language skills are sought by 4-Digit NOC?

	4 DIGIT NOC NAME	POSTINGS -
1.	Registered nurses and registered psychiatri	26
2.	Licensed practical nurses	15
3.	Transport truck drivers	6
4.	Other customer and information services re	5
5.	Managers in health care	5
6.	Social and community service workers	4
7.	Accounting and related clerks	4
8.	Nurse aides, orderlies and patient service a	4
9.	Administrative assistants	4
10.	Home support workers, housekeepers and r	3
11.	Early childhood educators and assistants	3
12.	Receptionists	3
13.	Other financial officers	3
14.	Food counter attendants, kitchen helpers an	3
15.	Social workers	3
16.	Security guards and related security service	3
17.	Purchasing managers	3
18.	Medical administrative assistants	3
19.	Operators and attendants in amusement, re	2
20.	Social policy researchers, consultants and p	2
21.	Correspondence, publication and regulatory	2
22.	Medical radiation technologists	2
23.	Financial managers	2
24.	Food service supervisors	2
25.	Customer services representatives - financi	2
26.	Medical laboratory technologists	2
27.	Government managers - health and social p	2
28.	Physiotherapists	2
29.	Specialized cleaners	2
30.	Material handlers	2
31.	Letter carriers	2
32.	Cooks	2
	1 - 72 /	72 < >

MULTILINGUAL HIRING EMPLOYERS

Which employers are seeking multilingual candidates?

	COMPANY	POSTINGS -
1.	Chatham Kent Health Alliance	51
2.	Victorian Order of Nurses / VON	17
3.	Linck	8
4.	National Bank of Canada	6
5.	Home and Community Care Support Services	4
6.	ANDRITZ AG	3
7.	AGRIS Co-operative Ltd	3
8.	Retro Suites Hotel	3
9.	Teksavvy Solutions Inc.	2
10.	MSSC Canada Inc.	2
11.	Bayshore HealthCare	2
12.	Streetwise Mortgages	2
13.	Home and Community Care Support Services Erie St. Clair	2
14.	CARSTAR Collision & Glass Services	2
15.	Canada Post Corp	2
16.	Chatham Kent Ready Mix Inc.	2
17.	T-Bones Grillhouse	2
18.	Chatham-Kent Family Health Team	2
19.	Children's Treatment Centre of Chatham-Kent	2
20.	Thruflow Inc.	1
21.	Transnomis Solutions	1
22.	In-Tek Inc.	1
23.	Stallaert Group	1
24.	Greenfield Global Inc.	1
25.	On Point Painting & Coatings	1
26.	RM Sotheby's	1
27.	W. R. Perry Trucking Ltd.	1
28.	TLCK Rescomm Ltd	1
29.	Transit Trailer Limited	1
30.	Chatham Granite Club	1
31.	The Garden On King	1
	1 - 50 / 7	1 < >

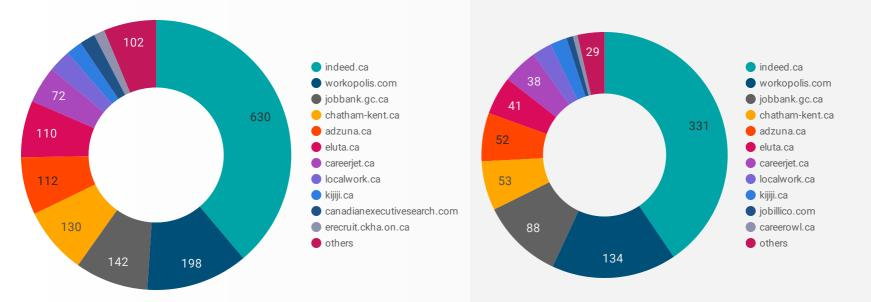


JOB POSTINGS BY JOB BOARD

What share of unique job postings appear on each job board?

COMPANIES BY JOB BOARD

What share of unique job postings appear on each job board?



JOB POSTING DETAILS BY JOB BOARD

How does job posting activity differ by job board?

	JOB BOARD	POSTING COUNT +	AVG POSTING LENGTH IN DAYS	MEDIAN POSTING LENGTH IN DAYS	# OF COMPANIES
1.	indeed.ca	630	18.4	21	331
2.	workopolis.com	198	13.9	14	134
3.	jobbank.gc.ca	142	26.9	22	88
4.	chatham-kent.ca	130	26.8	14	53
5.	adzuna.ca	112	12.7	14	52
6.	eluta.ca	110	18.8	21	41
7.	careerjet.ca	72	16.5	14	38
8.	localwork.ca	44	6.7	4	21
9.	kijiji.ca	31	14.3	15	18
10.	canadianexecutivesearch.com	30	6.2	5	1
11.	erecruit.ckha.on.ca	21	177.5	193	1
12.	enbridge.wd3.myworkdayjobs.com	16	13.5	13	1
13.	chatham-kent.njoyn.com	16	84.2	91	1
14.	careerarc.com	13	27.0	12	3
15.	jobillico.com	12	13.6	8	7
16.	gojobs.gov.on.ca	8	16.3	16	5
17.	aarkel.com	6			1
18.	careerowl.ca	б	114.5	115	5